

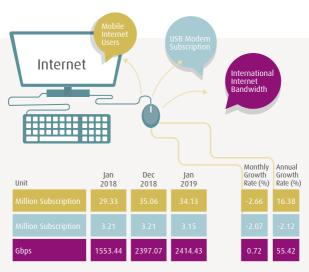
### **ICT Indicators in Brief**

February 2019 | Monthly Issue





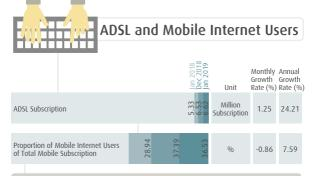
Source: Ministry of Communications and Information Technology National Telecom Regulatory Authority



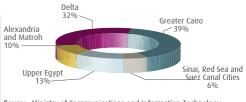
Source: Ministry of Communications and Information Technology National Telecom Regulatory Authority – Telecom Egypt

	Unit	2017/2018
Internet Users*	Million Users	37.9
Internet Penetration*	%	44.3

 $<sup>^*</sup>$ According to the results of "ICT Access and Use by Households and Individuals Survey for 2017/2018  $^{\prime\prime}$ 



### **ADSL Subscriptions Regional Distribution**



Source: Ministry of Communications and Information Technology National Telecom Regulatory Authority Telecom Egypt

Fixed Telephones				
	Unit	Jan 2018	Dec 2018	Jan 2019
Local Exchange Capacity	Million Lines	19.74	20.79	21.14
Fixed Lines Subscription	Million Subscription	6.61	7.87	8.15
Fixed Lines Penetration	%	6.90	7.59	7.59
Number of Local Exchanges	Exchange	1517	1510	1510
Number of Local Exchanges in Rural Areas	Exchange	1051	1051	1051
Government Subscription 3%				Annual Growth Rate (%)
Commercia	u.		1.72	7.12
Fixed Lines			3.62	23.26
by Type of Subscription Residential Subscription 85%			0.00	0.69
			0.00	-0.46
Source: Ministry of Communications and Info	ormation Techr	nology	0.00	0.00

Source: Ministry of Communications and Information Technolog Telecom Egypt

## Number of Newly Established ICT Companies and Issued Capital\*

	Unit		Jan 2018	Dec 2018	Jan 2019
Issued Capital of Newly Established  Million FGP	Communications	0.50	0.10	0.61	
	Information Technology	13.66	52.08	128.06	
ICT Companies	Companies	IT Enabled Services	38.10	28.71	6.21
		Other ICT Companies	0.00	1.38	7.39
Total		52.26	82.27	142.27	
Number of Newly		Communications	3	2	3
Established ICT		Information Technology	28	124	102
Companies		IT Enabled Services	84	25	20
		Other ICT Companies	0	10	15
Total		115	161	140	
Distribution of ICT Companies Accor Activities		Other ICT Companies IT Enabled Services Information Technology Communications	L. J.	13 103	Jan 2019
		othe IT En Infor Com			

<sup>\*</sup>Most of the newly established ICT Companies are small and micro enterprises.

2018

Source: Ministry of Investment

General Authority for Free Zones and Investment

# Egypt's Stock Exchange Telecommunications Index

Dec 2018

This index includes three ICT companies, listed in Egypt Stock Exchange. They are: Telecom Egypt, Global Telecom Holding and Orascom Telecom Media And Technology Holding

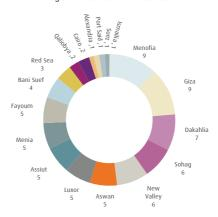
There are differences between the above shown values and those previously published. The Egyptian Exchange (EGX) published the index monthly values, based on the value on the last trading day of the month. However, the previously published values were calculated by the Ministry of Communications and Information Technology (MCIT) according to the average daily index values during the month.



### Telecenters

In line with the strategy of the Ministry of Communications and Information Technology (MCIT) to promote the IT role effectively and sustainably in community development, MCIT has launched the "Telecenters" project. The total number of telecenters reached 77 in Egypt.

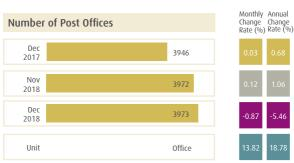
#### Regional Distribution of Telecenters



Source: Ministry of Communications and Information Technology Egypt ICT Trust Fund Telecenters Department

### Post Services الرتيالمتيني Post Services

	Unit	Dec 2017	Nov 2018	Dec 2018
Average Number of People Served by each Post Office	Thousand People	22.99	23.20	23.23
Number of Pensions Distributed through Post Offices	Million	6.04	5.76	5.71
Number of Instant Postal Financial Transfers	Thousand Transfers	1539	1606	1828



Source: Ministry of Communications and Information Technology Egypt Post

