

Arab Republic of Egypt Ministry of Communications and Information Technology

ICT Indicators in Brief January 2019 | Monthly Issue

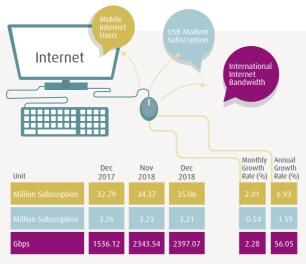


www.mcit.gov.eg www.egyptictindicators.gov.eg






Source: Ministry of Communications and Information Technology National Telecom Regulatory Authority



Source: Ministry of Communications and Information Technology National Telecom Regulatory Authority – Telecom Egypt

	Unit	2017/2018
Internet Users*	Million Users	37.9
Internet Penetration*	96	44.3

*According to the results of "ICT Access and Use by Households and Individuals Survey for 2017/2018 $^{\prime\prime}$





0.69

0.46

Source: Ministry of Communications and Information Technology Telecom Egypt

Number of Newly Established ICT Companies and Issued Capital*

Unit		Dec 2017	Nov 2018	Dec 2018	
Issued Capital of	Million FGP	Communications	0.23	0.01	0.10
Newly Established		Information Technology	110.15	37.66	52.08
ICT Companies		IT Enabled Services	21.76	7.20	28.71
		Other ICT Companies	0	0	1.38
Total		-	132.14	44.86	82.27
Number of Newly Established ICT Companies	Companies	Communications	3	1	2
		Information Technology	52	95	124
		IT Enabled Services	60	18	25
		Other ICT Companies	0	0	10
Total			115	114	161
Distribution of ICT Companies According to Activities O communications				10 134	Dec 2018
O Information Technology IT Enabled Services O Other ICT Companies Dec 2017					Nov 2018

*Most of the newly established ICT Companies are small and micro enterprises.

Source: Ministry of Investment

General Authority for Free Zones and Investment

Egypt's Stock Exchange Telecommunications Index

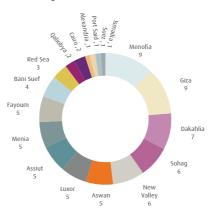
	712

This index includes three ICT companies, listed in Egypt Stock Exchange. They are: Telecom Egypt, Global Telecom Holding and Orascom Telecom Media And Technology Holding

There are differences between the above shown values and those previously published. The Expyraina Exchange (6K2) published the index monthly values, based on the value on the last trading day of the month. However, the previously published values were calculated by the Ministry of Communications and Information Technology (MCIT) according to the average daily index values during the month.



In line with the strategy of the Ministry of Communications and Information Technology (MCII) to promote the IT role effectively and sustainably in community development, MCIT has launched the "Telecenters" project. The total number of telecenters reached 77 in Eqypt.



Regional Distribution of Telecenters

Source: Ministry of Communications and Information Technology Egypt ICT Trust Fund Telecenters Department



		Unit	Nov 2017	0ct 2018	Nov 2018
Average Ni each Post (umber of People Served by Office	Thousand People	22.93	23.19	23.20
Number of Post Office	Pensions Distributed through s	Million	5.97	5.7	5.76
Number of Transfers	Instant Postal Financial	Thousand Transfers	1529	1732	1606
Number of Post Offices		Monthly Annual Change Change Rate (%) Rate (%)			
Nov 2017		3950		0.10	0.56
0ct 2018		3968		0.04	1.19
Nov 2018		3972		1.05	-3.52
Unit		Office		-7.27	5.04

Source: Ministry of Communications and Information Technology Egypt Post